Tree Protection By-laws Public Engagement



Name of Project:

Project/Event Date/Time:

August 10 - September 20, 2021

CAMPAIGN GOAL RESULTS
1,629 Surveys Completed
8,542 Engagements
9,615 Project Webpage Views
1,531,420 Estimated Persons Reached

Campaign goals/objectives:

- Measure residents' support for proposed by-law changes by collecting at least 200 survey responses from Mississauga residents between August 10 and September 20, 2021.
- Provide background material online (e.g FAQs) on project Engagement HQ webpage to at least 500
 unique page viewers to help residents understand what By-law changes are being proposed and how
 they can provide their feedback through online survey.
- Garner at least 75 registrants to attend meeting (with at least 20 actual attendees) at a virtual public meeting to address resident questions, concerns and remind the community to complete the online survey.

Target Audience(s):

External

- Mississauga residents
- Mississauga business owners (with physical property)
- Mississauga Education Institutions (School boards, post-secondary schools, elementary schools, high schools)
- Tourists/Visitors
- Construction/Contractors/Landscapers (public and private property)
- Utility companies (Alectra, Enbridge, Union Gas, Bell, Rogers)
- Environmental Community Groups
- Tree advocates
- Developers
- Resident Associations
- Ratepayers Groups
- BIAs
- Conservation Authorities (CVC)
- Riverwood Conservancy
- Rattray Marsh
- Environmental Action Committee
- Region of Peel (Works)

Internal

- Mayor and Council
- LT
- Parks, Forestry & Environment
- Transportation & Works
- Planning & Building
- Other City employees

Project Overview:

A public engagement survey was launched to assess the receptiveness to proposed changes to the City's two tree protection by-laws.

Tree Protection By-laws Public Engagement

Appendix 5

Marketing Overview & Analysis:

To ensure that a broad spectrum of residents were aware of the survey and other public engagement opportunities, a marketing strategy was developed that included:

- A paid digital presence on Insauga.com through a sponsored article;
- Paid advertising on social media;
- A mailing list sign-up form for residents who wished to remain informed about the City's Urban Agriculture Strategy;
- Use of some of the City's allocated space on the Allvision digital billboards along railway overpasses and local freeways;
- Portable signage was posted at six roadside locations across Mississauga;
- A media advisory issued by Strategic Communications; and
- Project updates on the City's Engagement HQ website and Parks & Recreation and Environment social media channels.

To allow for ample resident feedback, the public engagement campaign was launched on August 10, 2021, and lasted through September 20, 2021, resulting in:

- 1,629 surveys completed and 42 participants (out of 201 registrants) attended the September 15 virtual public information session.
- Media advisory circulated to five online publications and an audience of 321,749 people¹.
- Social media posts and promotions reached 131,986 individuals and received 8,081 engagements².
- 19 people subscribed to the project mailing list to be kept informed of project updates.
- The project webpage³ on Engagement HQ which housed the survey received **9,615 page views** in total.
- The sponsored article on Insauga was viewed by 13,224 unique visitors and reached 83,612 people via Insauga's social media channels.
- Ads were displayed on Allvision digital billboards along railway overpasses and local freeways a total of 26,340 times between August 15 and 31, resulting in 971,234 estimated views. This in-kind advertising based on the City's agreement with Allvision is valued at \$2,685.

¹ News articles appeared in the following online news outlets: InSauga, Toronto Star, Mississauga News, Hamilton Spectator and Weekly Voice. Those outlets owned by Metroland (all except InSauga and Weekly Voice) ran the same article.

² These stats only include social media posts and paid promotions that were conducted on the City's Parks & Recreation social media channels.

³ This includes and page views that may be attributed to engagement tools on the project webpage, e.g. survey, FAQs, etc.

Appendix 5 **MISSISSAUGA**

Tree Protection By-laws Public Engagement

<u>Analysis</u>

- Overall, all of the marketing tactics were successfully deployed and, based on number of surveys completed, it appears that the tactics were successful. Social media promotions were effective as over two in five survey respondents (approx. 42.2%) originated via social media.
- A significant number of respondents reside in the western and southern ends of the city. Going forward, we may need to revisit ways to reach homeowners living in the northeastern end of the city to ensure that there are no gaps in public engagement. A heat map of survey respondents is provided on page 7 of this report for reference.
- Attendance at the September 15 virtual public information session met the goals outlined in the original marketing communications strategy. However, as registration was completed solely in Webex Events, no tracking information is available on how attendees found out about the event. In future, it's recommended to promote public engagement events through Eventbrite, where possible, to allow for increased broadcast and tracking opportunities.

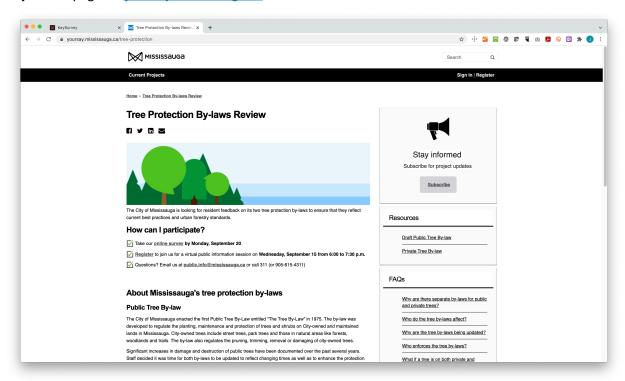
Appendix 5 MISSISSAUGA

Marketing Wrap-Up Report:

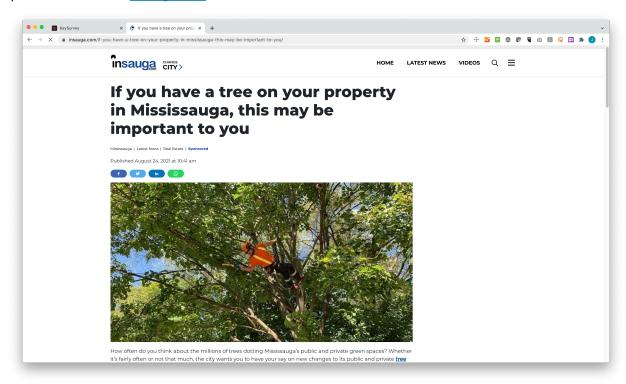
Tree Protection By-laws Public Engagement

CAMPAIGN EXAMPLES

Project webpage on yoursay.mississauga.ca



Sponsored article on insauga.com

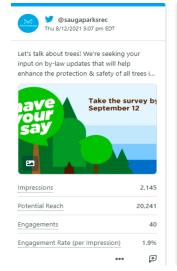


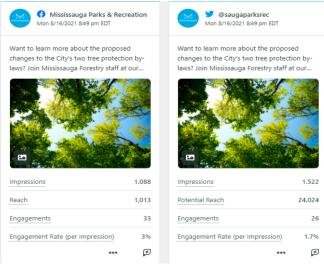
Tree Protection By-laws Public Engagement

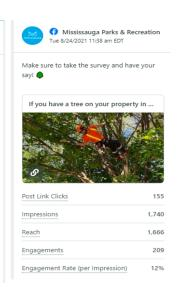
Portable signage



Social media posts







MISSISSAUGA

Tree Protection By-laws Public Engagement

Metrics Achieved:

| Outlet | Reach/Impressions (if reach unavailable) | Engagements | Engagement Rate |
|---------------------------|--|-------------|-----------------|
| Twitter | 5,792 | 89 | 1.5% |
| Facebook | 4,478 | 259 | 5.8% |
| Instagram | 509 | 9 | 1.8% |
| Facebook/Instagram Ads | 121,207 | 7,724 | 6.4% |
| Insauga Social Media | 83,612 | 461 | 0.6% |
| Insauga Article | 13,224 | | |
| Project Webpage | 9,615 | | |
| Allvision Digital Signage | 971,234 | | |
| Media Advisory | 321,749 | | |
| | 1,531,420 | 8,542 | 0.6% |

Costs Incurred:

| Tactic | Vendor | Cost |
|-------------------|--------------------|---------|
| Creative Content | Creative Services | \$551 |
| Portable Signage | Curbex | \$849 |
| Paid Social Media | Facebook/Instagram | \$1,300 |
| Sponsored Article | Insauga | \$2,544 |
| | | \$5,244 |

Tree Protection By-laws Public Engagement



