RICHARDS MEMORIAL PARK COMFORT STATION

804 LAKESHORE ROAD WEST, MISSISSAUGA, ONTARIO L5H 1E5







A Presentation to Facilities Accessibility Design Standards Committee By Atria Architects & Engineers April 2023

OUTLINE





Site Plan

Accessibility To The Building From The Parking Area

Signage

Access Points To Building

Accessible Washroom Details

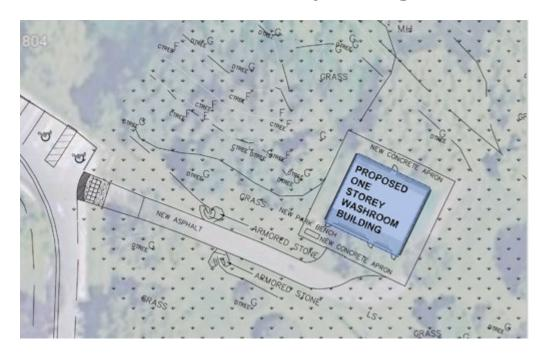
Signage Revisited

SITE PLAN AND ACCESS PATH

Existing vs. New building footprint



Distance to Accessible parking is ~40 m



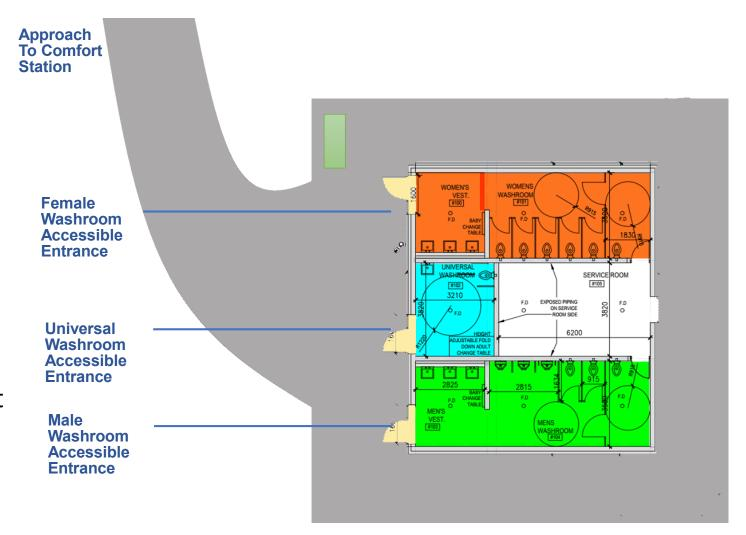


P

BUILDING ACCESSIBILITY FROM THE PARKING AREA

BUILDING SURROUND EXTERIOR LAYOUT

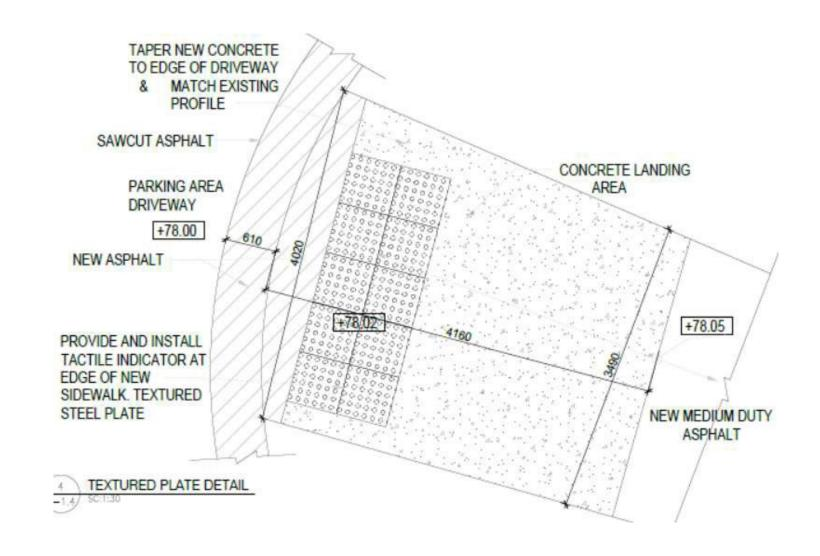
- Accessible Entrances (3)
- Exterior Concrete Apron Connects To Ashphalt Walkway
- Circulation Space With 3600mm Clear Width Front 2400mm Circulation Clear Width On 3 Sides
- Bench



ACCESSIBLE ENTRANCE FROM PARKING (1 OF 5)

Ashphalt Walkway Leading To Existing Parking By City Of Mississauga

Includes Proposed Tactile Warning Indicator



ACCESSIBLE ENTRANCE FROM PARKING (2 OF 5)

Curb Ramp At Midblock Crossing

Source: Ontario Provincial Standards For Roads & Public Works

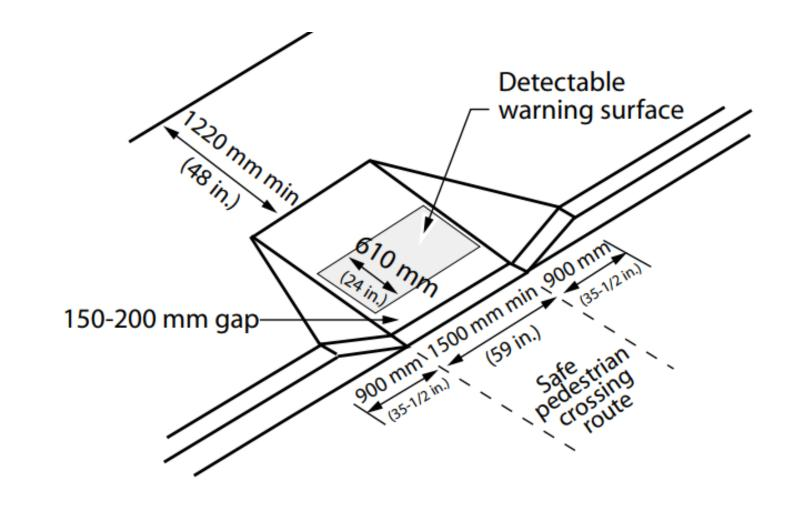


Figure 4.1.10.6

ACCESSIBLE ENTRANCE FROM PARKING 3 OF 5

Accessible Parking Signage From City Of Mississauga

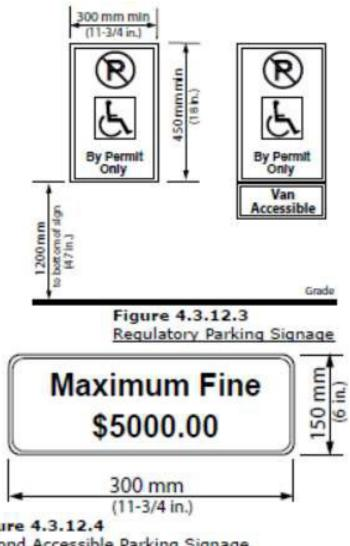
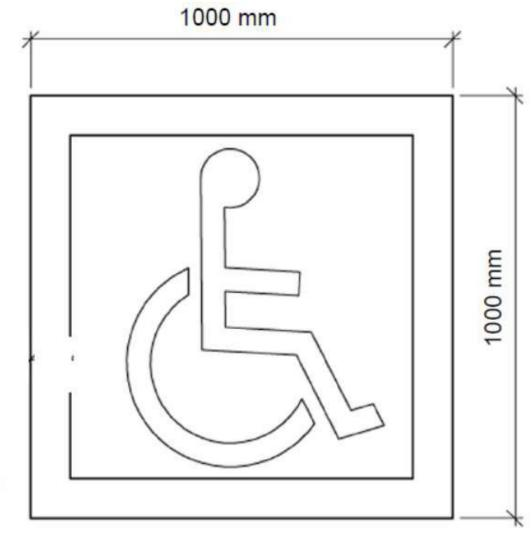


Figure 4.3.12.4 Second Accessible Parking Signage

ACCESSIBLE ENTRANCE FROM PARKING 4 OF 5

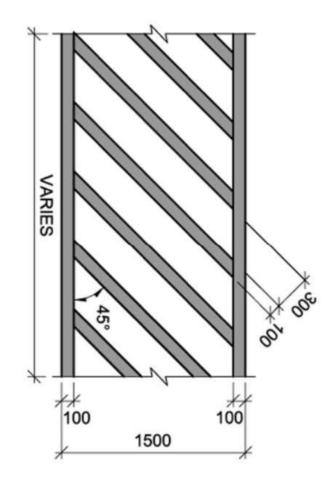
Existing Accessible
Parking Space Paving
Markings By City Of
Mississauga



BLUE BACKGROUND WITH WHITE IMAGE

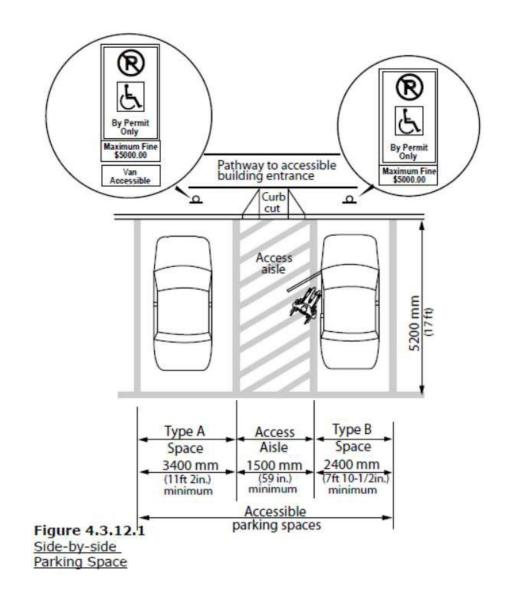
ACCESSIBLE ENTRANCE FROM PARKING 5 OF 5

Existing Accessible
Parking Space Paving
Markings By City Of
Mississauga



ACCESSIBLE AODA COMPLIANT PARKING

Existing Parking From City Of Mississauga



EXTERIOR FEATURES

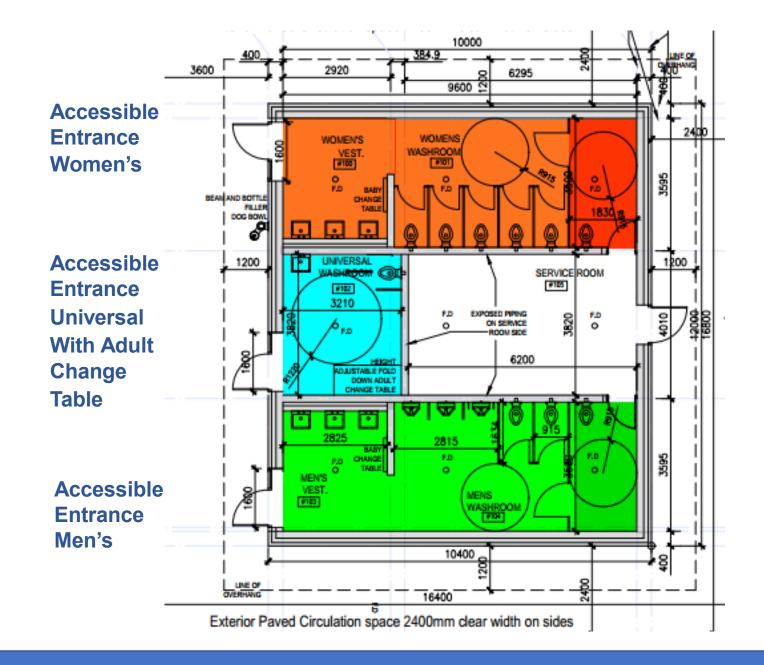
- Barrier Free Push Buttons
- Wheelchair Charging Station
- Drinking Area For Service Animals
- Signage To City
 Standards





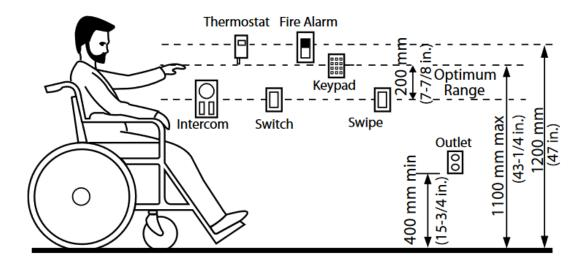
PROPOSED FLOOR PLAN

- Two Ambulatory and Two Accessible Stalls
- Universal Washroom
- Interior Floor Finish
 In Washroom To Be
 Epoxy Coated
 Concrete With
 Contrasting Colour
 Epoxy Base



ACCESSIBLE WASHROOM DETAILS (1 OF 3)

- Reach Range For Accessible Controls
- Emergency Call Switch
- Grab Bars
- Hand Dryer
- Receptacles
- Toilet Paper Dispenser
- Collapsible Coat Hook



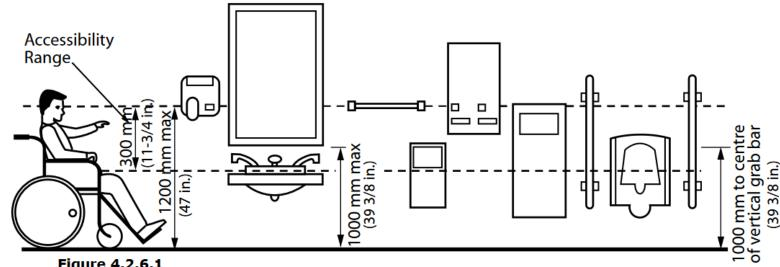
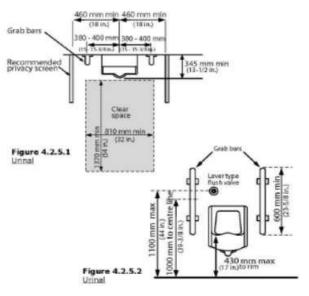
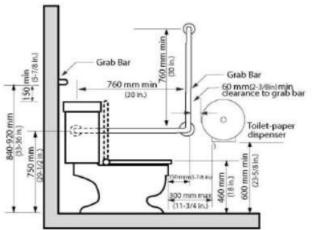


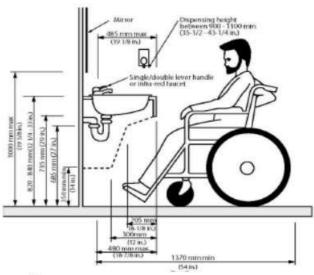
Figure 4.2.6.1 Washroom Accessories

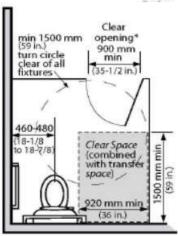
ACCESSIBLE WASHROOM DETAILS (2 OF 3)

- Grab Bars
- Vertical Grab Bars
- L-shaped Grab Bars
- Sensor Flush Valve
- Sensor Lighting
- Toilet Paper Dispenser



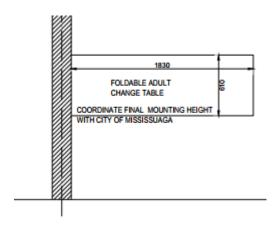


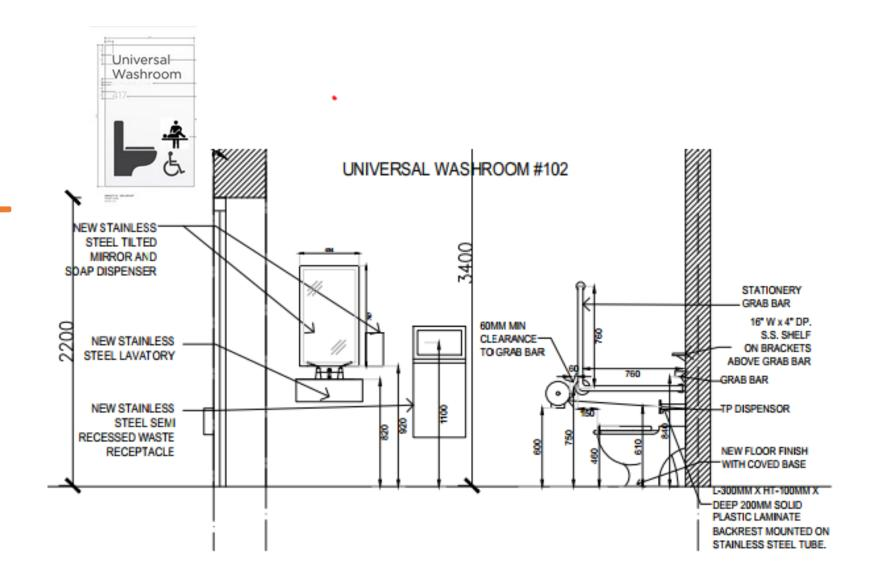




ACCESSIBLE WASHROOM DETAILS (3 OF 3)

Adult Change Table





SIGNAGE











IN THE EVENT OF AN EMERGENCY
PUSH EMERGENCY BUTTON
AND AUDIBLE AND VISUAL SIGNAL
WILL ACTIVATE





Atria Architects Engineers