# 2023 Mississauga Employment Survey and Business Profile

Planning and Development Committee
June 25, 2024



#### **Overview**

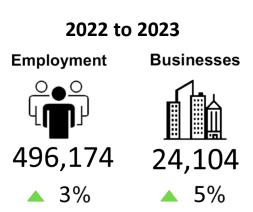
- Mississauga Employment Survey has been conducted since 2001
- All types of businesses are included within the survey, except for home-based businesses
- Involves field verification and in-person or telephone surveys
- Results provide a comprehensive profile of the City's business community and its employees
- Data collected helps monitor economic conditions and employment across the city

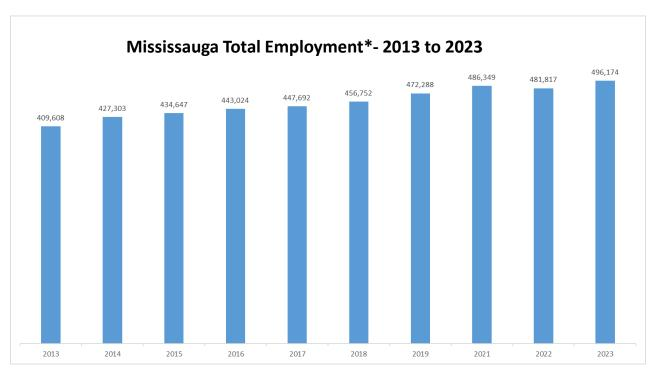






# Mississauga has seen a steady increase in total employment





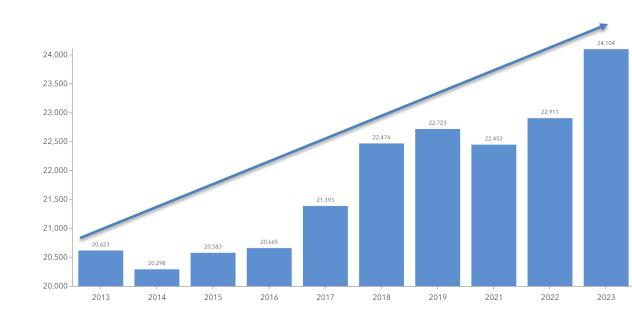
Average 2% yearly increase in Employment (~9,600/year)



<sup>\*</sup>Mississauga's Employment Survey does not include home based businesses

#### Steady increase in the number of businesses

- Number of businesses increased from 20,623 in 2013 to 24,104 in 2023
- In 2023, approximately 70% or 346,000 jobs are full-time; this represents a 1% increase in fulltime jobs year over year.
- 75%\* of the employees were working from the workplace



Number of businesses in Mississauga (2013 to 2023)

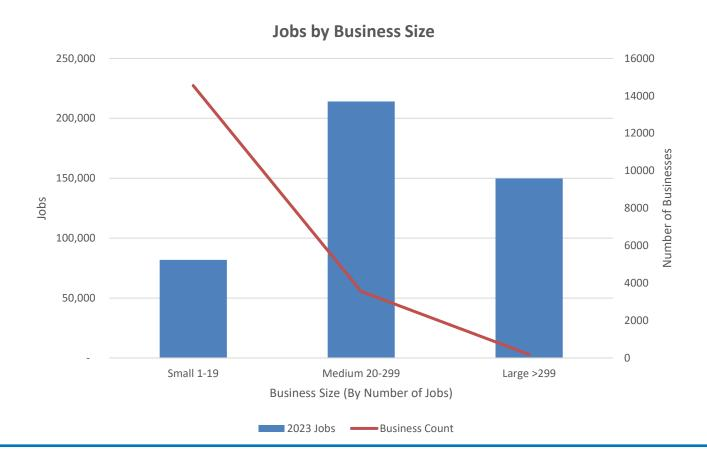
<sup>\*</sup>Based on 49% of businesses that answered the work arrangement questions



# Mid and large businesses provide the largest share of jobs

80% of businesses have less than 20 employees (exc. home-based)

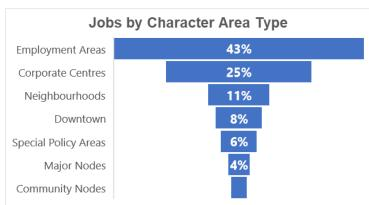
However, **82%** of jobs are in mid and large size businesses (20 or more employees)

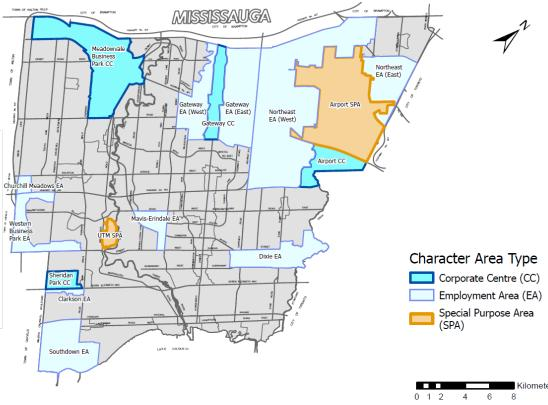




## Three quarters of Mississauga's jobs located in Employment Areas and Corporate Centres

This trend has remained consistent in Mississauga over the last decade





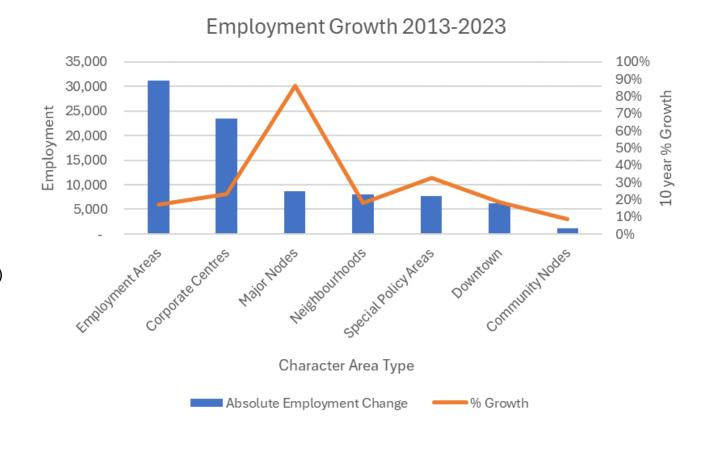


### Job growth has been strongest in Employment Areas

#### Since 2013:

Job growth has been most pronounced in the city's traditional Employment Areas and in Corporate Centres, particularly:

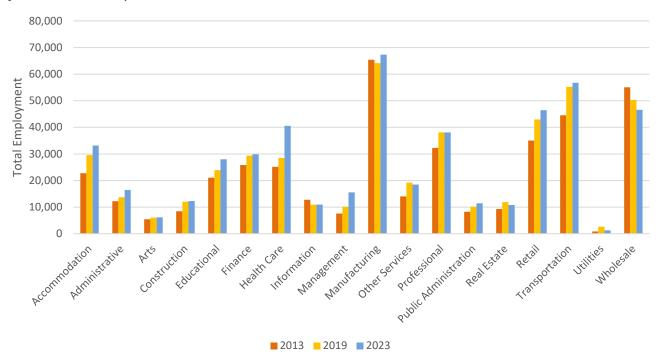
- Northeast Employment Area (West) (adding ~12,300 jobs)
- Meadowvale Business Park Corporate Centre (~11,600 jobs), and
- Gateway Corporate Centre and Airport Special Purpose Area (adding ~7500 jobs, each).





#### Mississauga supports a diverse economy

Mississauga's largest employment sectors are manufacturing (14% of employment), transportation and warehousing (11% of employment), and wholesale trade and retail (9% of employment, each).



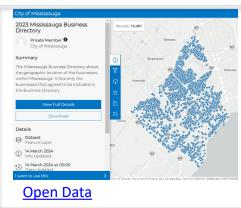
The results show alignments with the Economic Development Division's strategic priority sectors including advanced manufacturing, life sciences, and technology



#### **Interactive Employment Profile**

 The 2023 Survey results and data products have been published and are now live on the <u>City Planning Data Hub</u>





 Staff recently launched the 2024 Employment Survey and will continue to build an understanding of employment trends in the city.

### Thank you

Contact: <a href="mailto:employment.survey@mississauga.ca">employment.survey@mississauga.ca</a>