

2021 Budget

Presentation to Budget Committee November 2020

Financial Transactions

Contents What we do Proposed Plan & Budget What's driving plans Summary

1 What we do

provide for items of a corporate nature in support of all service areas



Service Area Goals



- 1. Support ongoing operations
- Support reserves and reserve fund transfers to and from operating funds
- 3. Support taxation and payments in lieu of taxes
- 4. Support City-wide sources of revenue

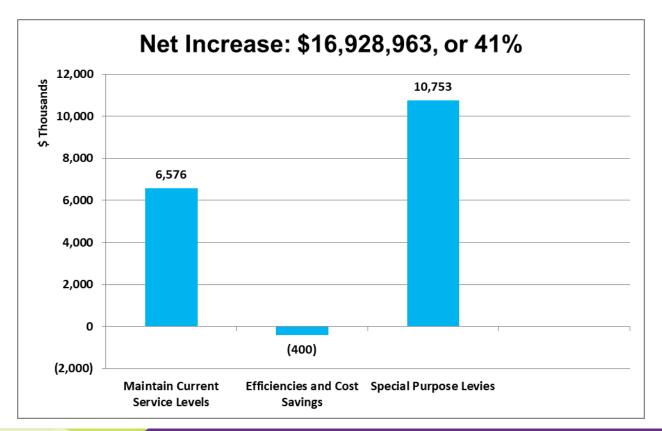


Highlights

- Debt Charges and Contribution to Capital
- Enersource Dividend
- Greater Toronto Airport Authority payment in lieu of taxes
- Savings from phase-out of Vacancy Rebate Program



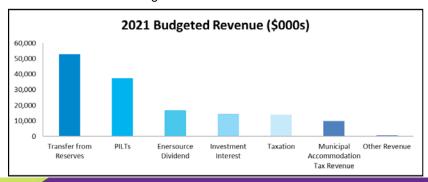
2021 Operating Changes



Proposed 2021-2024 Operating Budget

Description	2019 Actuals (\$000s)	2020 Approved Budget (\$000s)	2021 Proposed Budget (\$000s)	2022 Forecast (\$000s)	2023 Forecast (\$000s)	2024 Forecast (\$000s)
Labour & Benefits	6,748	7,480	8,619	10,126	11,665	13,220
Operational Costs	45,593	59,789	65,904	71,968	75,421	76,881
Facility, IT and Support Costs	0	0	0	0	0	0
Transfer To Reserves & Reserve Funds	122,194	113,796	131,528	136,378	150,311	163,173
Total Gross Expenditures	174,535	181,065	206,052	218,472	237,396	253,275
Total Revenues	(94,494)	(91,963)	(92,908)	(71,880)	(72,326)	(72,749)
Transfer From Reserves & Reserve Funds	(31,353)	(47,927)	(55,040)	(58,555)	(61,753)	(62,948)
Total Net Expenditures	48,688	41,175	58,104	88,037	103,318	117,578

Note: Numbers may not balance due to rounding.

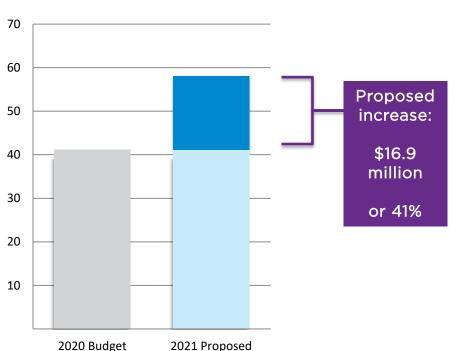




Net Operating Budget

Impact

(\$000s)



 provide for items of a corporate nature in support of all Service Areas



Thank you